

BMS Dissection Training School Evaluation

Emily Ross SPAN Programme Support Officer, National Services Division





Expectations





Gain practical experience of dissection of selected B & C specialties undertaken in course

Training & career progression in dissection

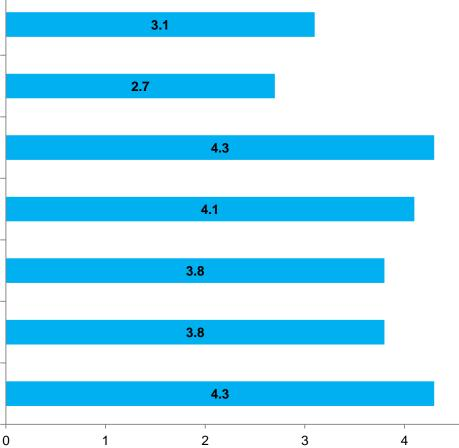
Principles of dissection for specialties undertaken in course

Clinical governance aspects of dissection

Surgical procedures in specialties undertaken in course

SOPs for dissection in specialties undertaken in course

Anatomy & pathology in specialties undertaken in course





After the course



Course satisfaction

Introduction & Principles of Dissection **Clinical Governance** Introduction to Knife Handling Skin - basic anatomy & pathology Skin - surgical procedures, specimen types Skin - practical GI - basic anatomy & pathology GI - surgical procedures, specimen types GI - practical Gynae - basic anatomy & pathology Gynae - surgical procedures, specimen types Gynae - practical Head & Neck - anatomy, pathology, specimen types Urology - anatomy, pathology, specimen types Q & A session 0





The presentations gave me a good basis of knowledge for proceeding with dissection. The talks based on the principles of dissection emphasised the importance of working in accordance with clinical governance. Furthermore, the tissue specific presentations were useful as they underpinned why certain blocks were important in diagnosis



Learning objectives satisfaction

Gain practical experience of dissection of selected B & C specialties undertaken in course

Training & career progression in dissection

Principles of dissection for specialties undertaken in course

Clinical governance aspects of dissection

Surgical procedures in specialties undertaken in course

SOPs for dissection in specialties undertaken in course

Anatomy & pathology in specialties undertaken in course

				8				
				8				
				_				
				8				
				8				
				8				
				8				
				0				
				8				
0	1	2	3	4	5	6	7	8


Very satisfied

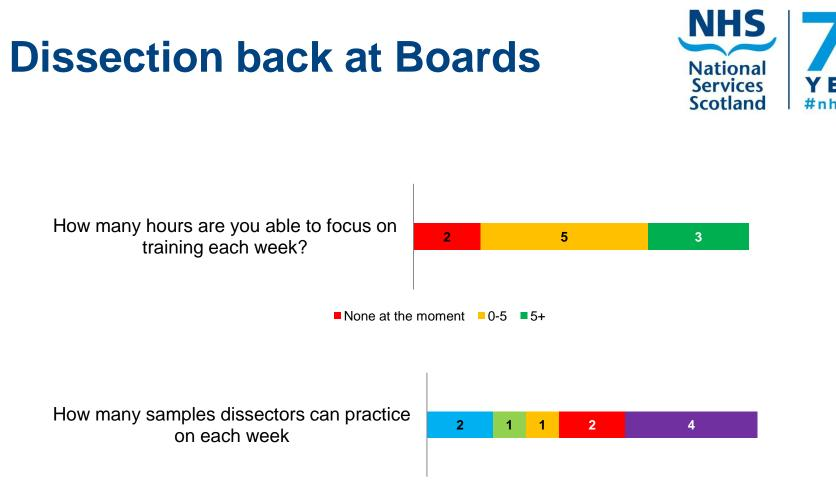


I feel that the information provided was relevant to all individuals that are embarking on their BMS dissection training, which is the stage I am at. Overall, I found the Dissection School very useful for the baseline information that my in-house training will develop. It was a fantastic course that was extremely valuable



6 months later...



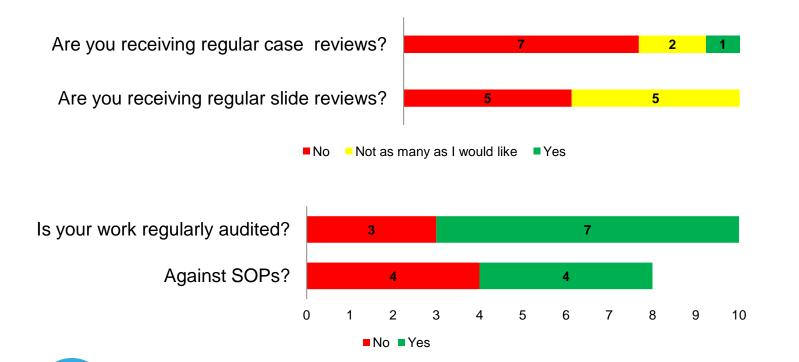


■None at the moment ■1-10 ■11-20 ■21-30 ■31-40 ■41-50 ■50+



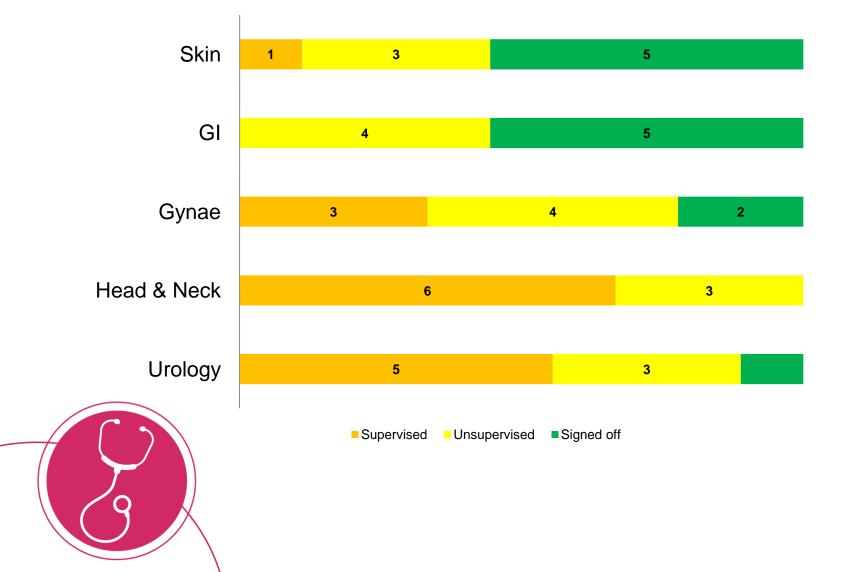






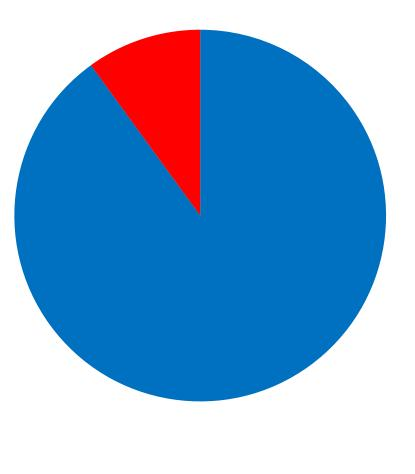
Status of B & C specimens





Are you continuing practicing B & C specimen dissection?












The training school was a great week of learning more anatomy and normal and pathological histology. Learning why certain types of biopsies; excisions and resections come into histology. The practical aspect of knife skills and dissection put all the learning onto practice to take back to our respective departments

"







Emily Ross SPAN Programme Support Officer, National Services Division



Visit our website: www.pathology.scot.nhs.uk

Contact us at: nss.SPAN@nhs.net

Or tweet us @NMDNScot

Scottish Pathology Network